Clinical Update: Focus on Chronic Disease and Behavioral Health

Julia Logan, MD, MPH Chief Clinical Director Lisa Albers, MD, Director of Clinical Policy and Programs July 15, 2025


Board of Administration Offsite



Agenda

- Chronic Disease: Prevalence and Impact
- Update on Included Health Clinical Services
 - Engagement
 - Utilization
- Behavioral Health Updates
 - Building a Strong Behavioral Health Foundation
 - Data Updates
 - Timely Access Survey
 - Looking to the Future



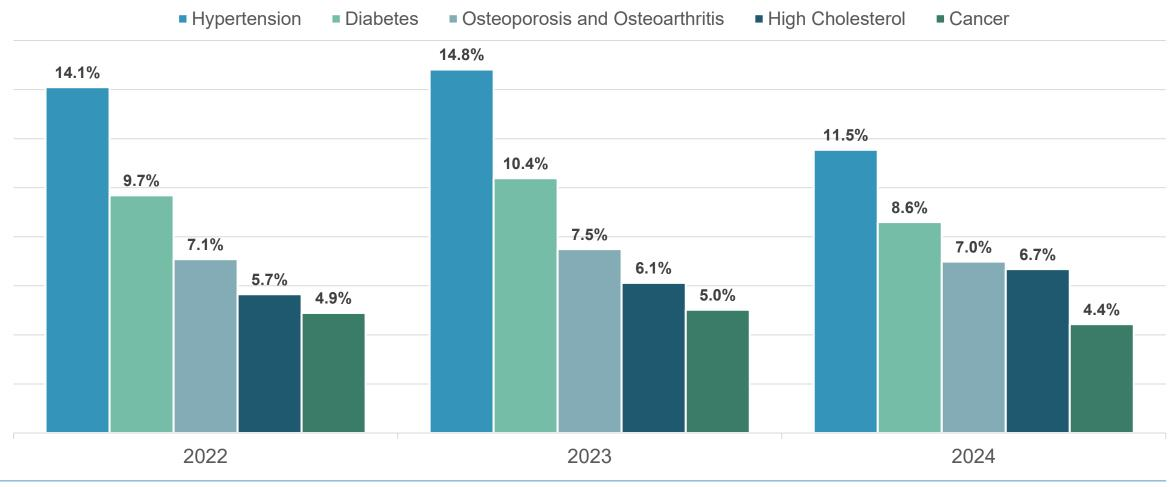




Chronic Disease: Prevalence and Impact

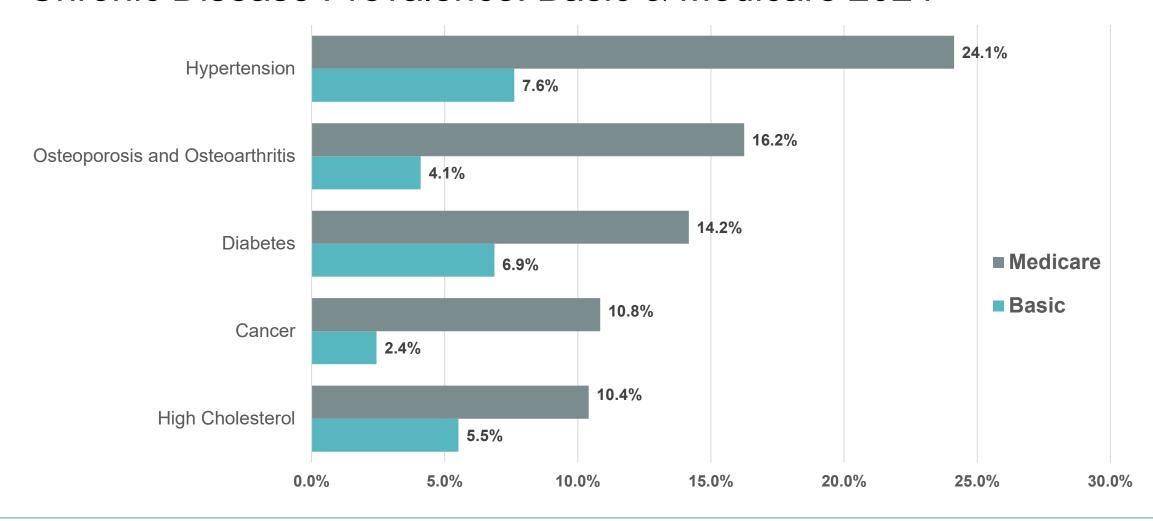


Chronic Disease Prevalence: CalPERS Total Population 2022-24



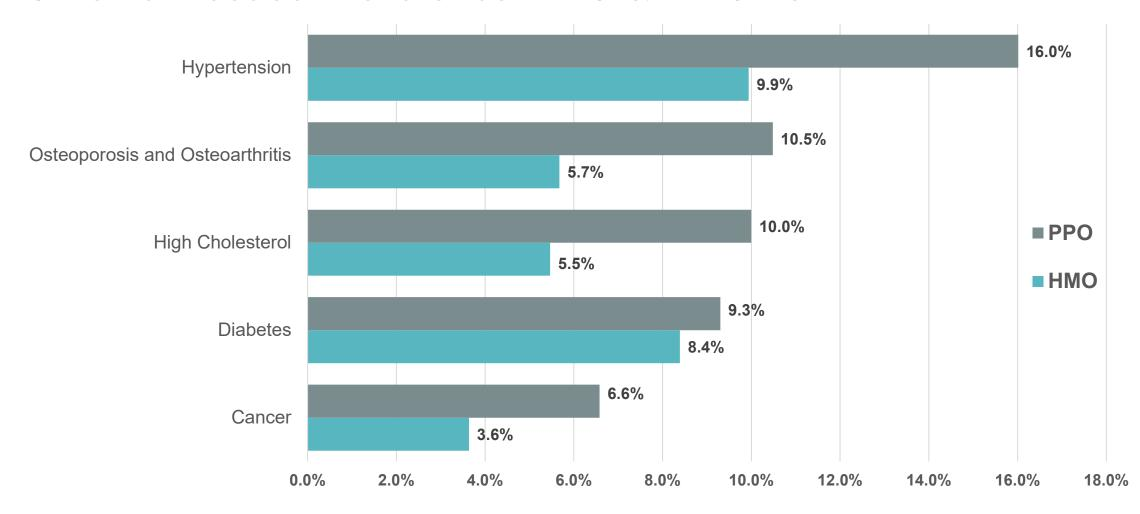


Chronic Disease Prevalence: Basic & Medicare 2024



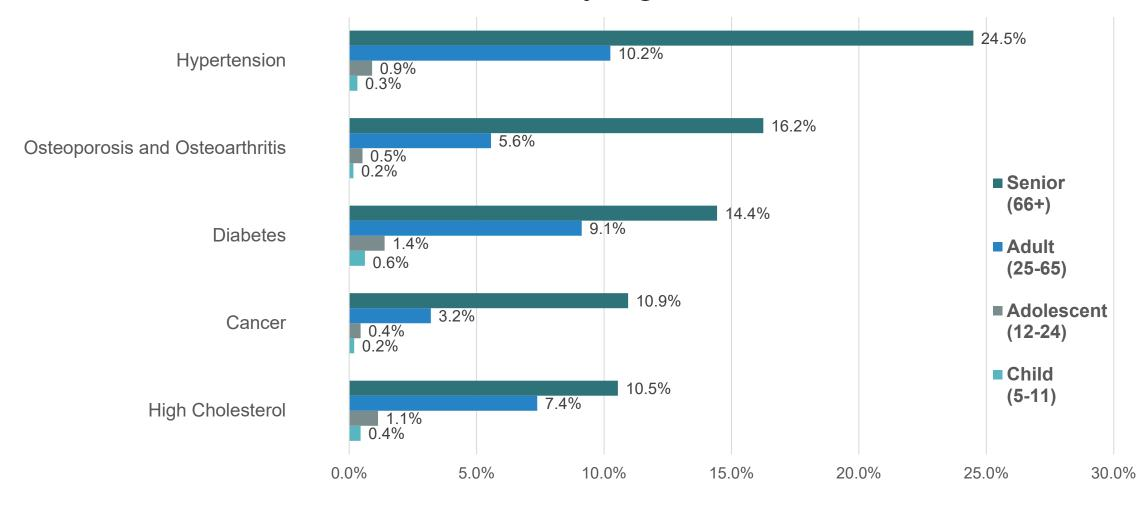


Chronic Disease Prevalence: PPO & HMO 2024



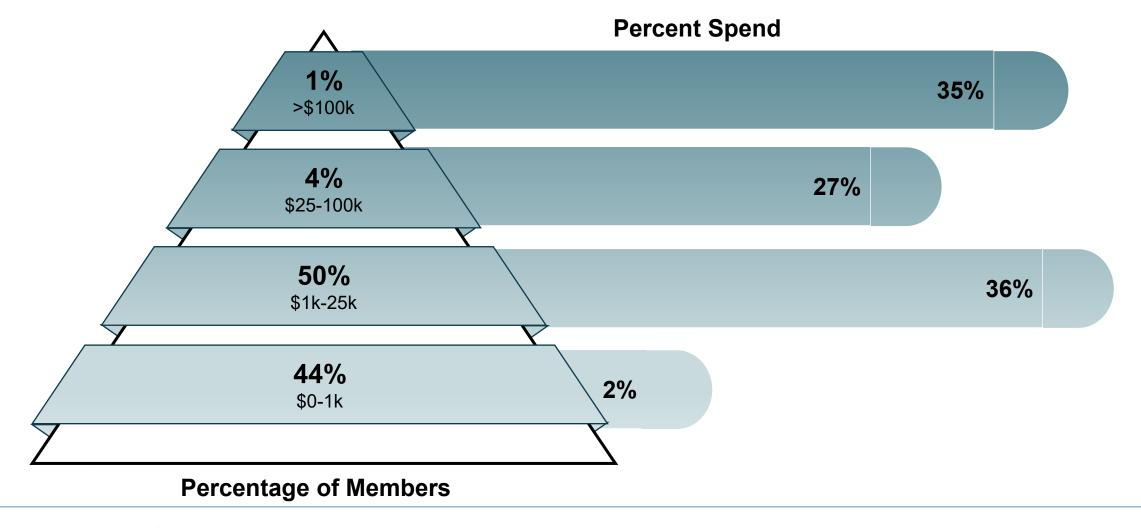


Chronic Disease Prevalence by Age: 2024



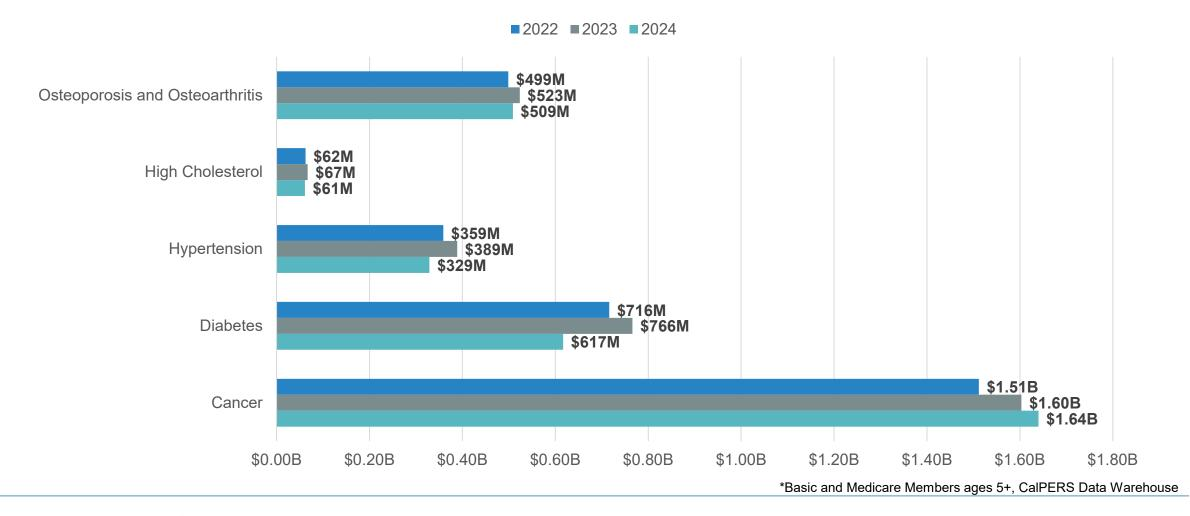


Distribution of Members by Medical Spend, 2024





Cost of Care for Prevalent Chronic Diseases: 2022-2024





Spotlight on Cost for Diabetes (2024)



Prevalence in CalPERS population: 8.6%

Overall CalPERS cost for diabetes 2024:

- \$616,974,771
- One of 4 most expensive chronic conditions



Medication Costs of Diabetes*

- Basic: 18.9% of total pharmacy spend for Basic
- Medicare: 17.1% of total pharmacy spend for Medicare

Most expensive drug class is GLP-1s

- 65.5% of the total diabetes spend for Basic.
- 51% for of the total diabetes spend for Medicare
- Top drug spend is for Ozempic

*Members covered under OptumRx pharmacy benefits.



11

What is Population Health?



Population health is a patient-centered approach that aims to improve physical and behavioral health outcomes, promote wellbeing and reduce health inequalities across an entire population using data to drive decision making.

HMO Population Health Programs

All HMOs have comprehensive care management and disease management programs



Transitions Care Management program for recently hospitalized members

Utilizes real time data to identify members recently discharged from the hospital or the emergency room

Ensures smooth transitions between levels of care (home or facility)

Care Managers conduct calls to review discharge plans and instructions, ensure appropriate medications, and that appropriate follow up has been established



Integrated Care Management program

Addresses physical, behavioral and psychosocial needs for members with chronic conditions and/or advanced disease

Team of RN care managers, pharmacists, social workers and care coordinators work with members to navigate the health system and advocate on their behalf

Reimagining Care Navigation in our PPOs

Why we partnered with Included Health



Enhancing Engagement



Care navigation



Care and case management services for our most complex and vulnerable members



Supplemental virtual health services to assist with expanding primary care and behavioral health access

Included Health Clinical Services

	Clinical Services	Services Delivered YTD
	Expert Medical Opinion	106
	Live Clinical Support	2,448
	Provider Referrals	→ 36,678
	Care and Case Management	→ 699
	Healthy Days Support	→ 118
	Maternity Program	→ 167



Virtual Visit Utilization



Clinical Services

Services
Delivered YTD



Therapy _____

1040



Psychiatry —————————————

453



Scheduled Medical Visit

551



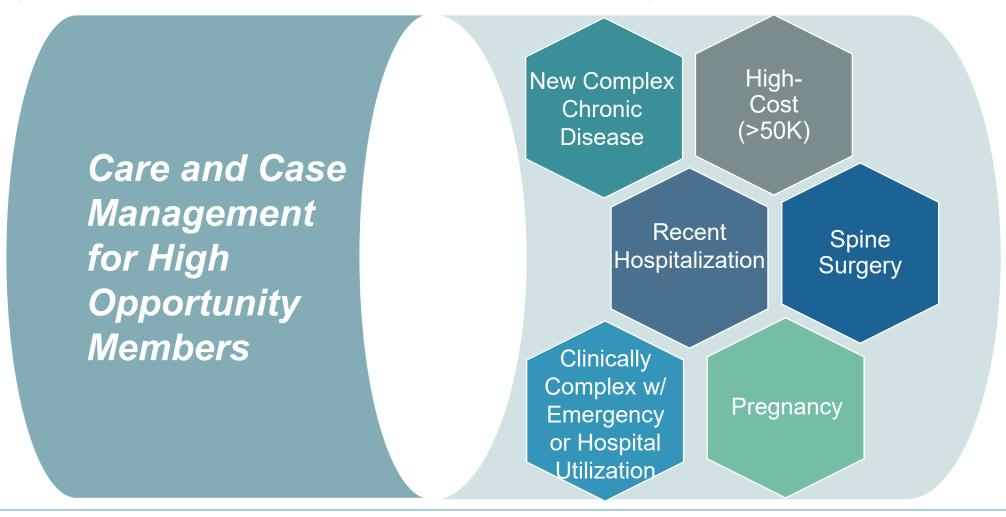
On-Demand Medical Visit

1795



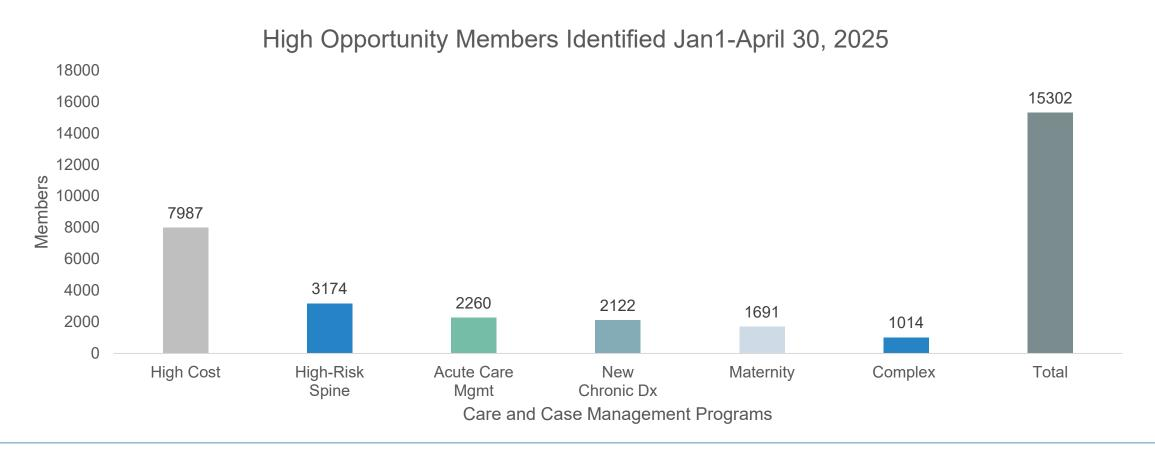
16

High Opportunity Care Management



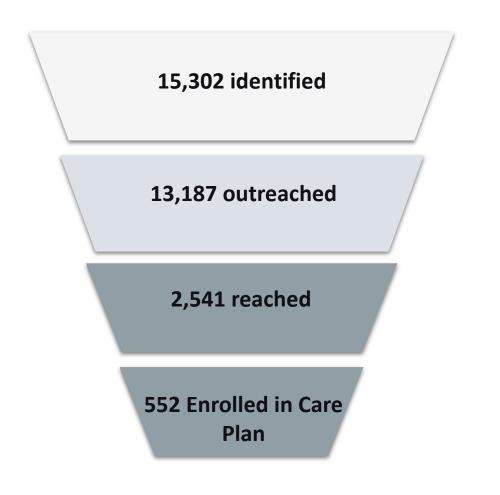


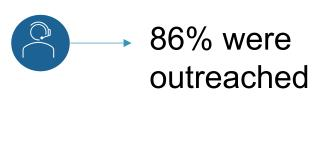
Care and Case Management Program PPO Basic Member Population

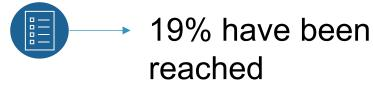


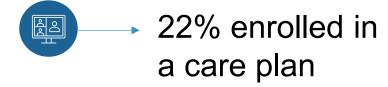


Enrollment in Care and Case Management



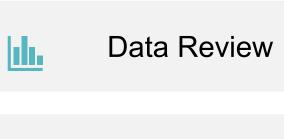




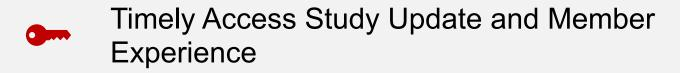


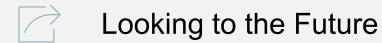
Behavioral Health Topics of Discussion











Behavioral Health Prevalence Trends – Basic and Medicare (Ages 5+)

Basic

Diagnosis	2020	2021	2022	2023	2024
Anxiety Disorder	5.0%	5.4%	5.6%	5.6%	6.2%
Depression	6.0%	6.4%	6.5%	6.6%	7.3%
Substance Use Disorder	1.1%	1.2%	1.1%	1.1%	1.1%

Medicare

Diagnosis	2020	2021	2022	2023	2024
Anxiety Disorder	3.1%	3.1%	3.2%	3.4%	3.6%
Depression	4.8%	4.8%	4.9%	5.2%	5.4%
Substance Use Disorder	1.0%	1.1%	1.1%	1.2%	1.2%



Trends in Behavioral Health





Higher prevalence of anxiety (6.5%) and depression (7.5%) in adolescents compared to total Basic and Medicare population



Higher prevalence of psychosis diagnoses in Medicare (2.7%) compared to Basic (1.9%) with 1.3-1.7 times higher prevalence of anxiety and depression in Basic



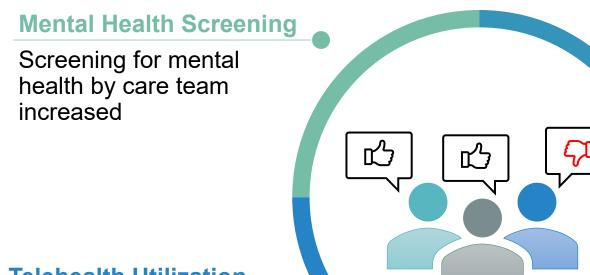
Low overall prevalence of substance use disorders, with the most frequent being alcohol use disorder – found in 0.47% Medicare and 0.52% Basic members

Building a Strong Behavioral Health Foundation for our Members



2024 Health Plan Member Survey

Our survey helps us assess Member Experience with our behavioral health benefits



Counseling & Treatment

Most members were helped by counseling and treatment

Telehealth Utilization

Telehealth utilization for behavioral health increased somewhat

Assessment and Treatment

Most members accessed counseling and treatment when needed



Behavioral Health Secret Shopper Survey Update



CalPERS has partnered with UC Researchers to study timely access to outpatient behavioral health appointments using a Secret Shopper approach.



1.The UC Research team has completed 100% of provider calls across all HMO plans including Kaiser.



2. The UC Research team will begin making calls in July for the PPO plans utilizing the BSC provider directory.

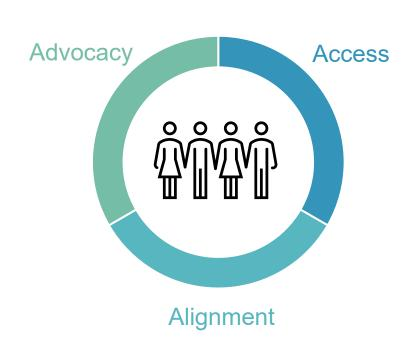


3. Next Steps include an analysis of CalPERS Health Plans' provider directories for accuracy



2

Looking to the Future: 2026 and Beyond



Behavioral Health Investment

Supporting Plan Efforts

Alignment Efforts around Quality and Access

Behavioral Health Integration and Advanced Primary Care

Ongoing Network Adequacy and Access

Questions and Discussion