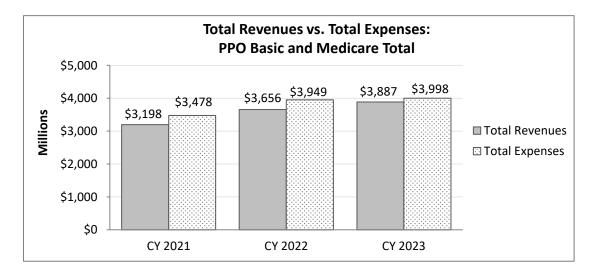
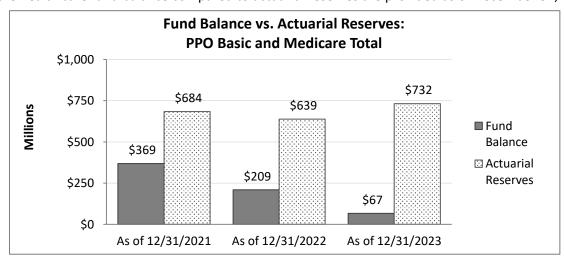
Health Care Fund Status As of December 31, 2023

PPO Health Plans: Basic and Medicare Total

CalPERS converted from a three-plan model to a two-plan model beginning in 2022. The graphs below show historical 2021 data based on the previous three-plan model. Cash flows for 2022 and 2023 are shown for the new two-plan model.



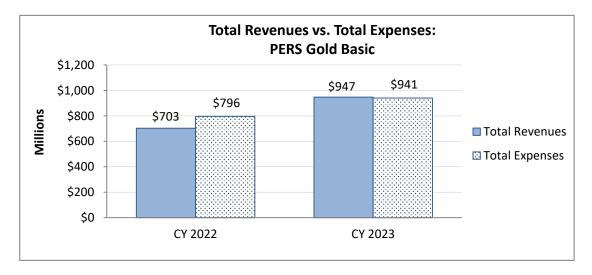


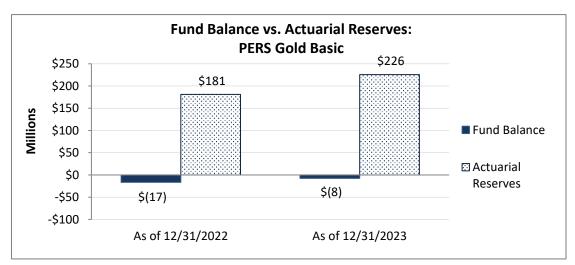
Fund Balance vs Actuarial Reserves, as of 12/31/2023: PPO Basic and Medicare Total			
Enrollment	419,415		
Fund Balance *	\$66,528,942		
Actuarial Reserves **	\$731,605,389		
Surplus/(Deficit) ***	(\$665,076,447)		
Surplus/(Deficit) PMPM	(\$132.14)		

- * Fund balance accounts for encumbered dollars and other fund allocation adjustments.
- ** Actuarial Reserves for PPO include medical and pharmacy incurred but not reported (IBNR) claim liability, continuity of care liability, administrative liability, and risk-based capital (RBC) components.
- *** Surplus/(Deficit) equals fund balance minus actuarial reserves.

PPO Health Plans: PERS Gold Basic

In the graph below, total revenues and total expenses are provided for calendar years 2022 and 2023.



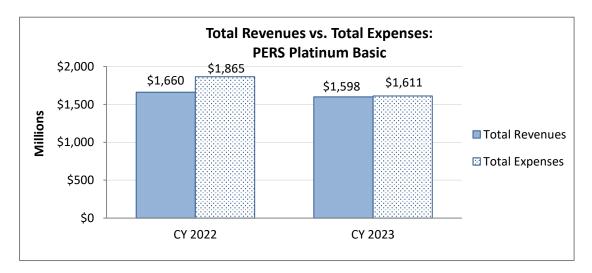


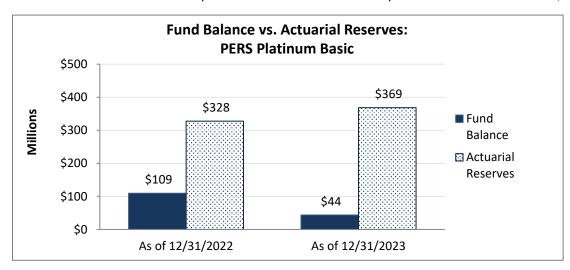
Fund Balance vs Actuarial Reserves, as of 12/31/2023: PERS Gold Basic				
Enrollment	140,524			
Fund Balance *	(\$7,546,124)			
Actuarial Reserves **	\$225,670,981			
Surplus/(Deficit) ***	(\$233,217,105)			
Surplus/(Deficit) PMPM	(\$138.30)			

- * Fund balance accounts for fund allocation adjustments.
- ** Actuarial Reserves for PPO include medical and pharmacy incurred but not reported (IBNR) claim liability, continuity of care liability, administrative liability, and risk-based capital (RBC) components.
- *** Surplus/(Deficit) equals fund balance minus actuarial reserves.

PPO Health Plans: PERS Platinum Basic

In the graph below, total revenues and total expenses are provided for calendar years 2022 and 2023.



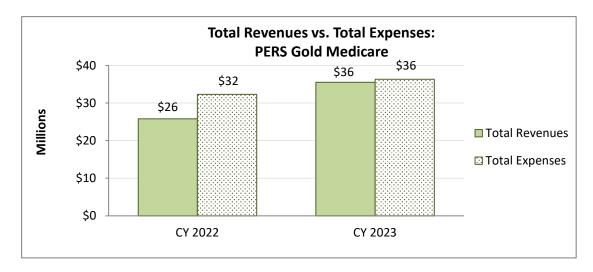


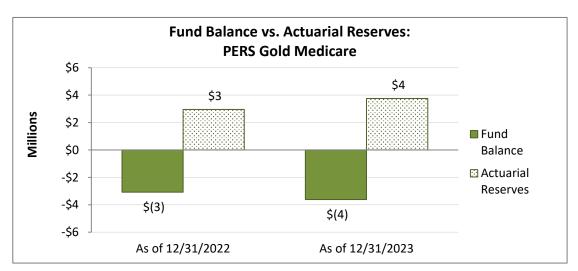
Fund Balance vs Actuarial Reserves, as of 12/31/2023: PERS Platinum Basic			
Enrollment	124,934		
Fund Balance *	\$43,622,060		
Actuarial Reserves **	\$368,522,124		
Surplus/(Deficit) ***	(\$324,900,064)		
Surplus/(Deficit) PMPM	(\$216.71)		

- * Fund balance accounts for fund allocation adjustments.
- ** Actuarial Reserves for PPO include medical and pharmacy incurred but not reported (IBNR) claim liability, continuity of care liability, administrative liability, and risk-based capital (RBC) components.
- *** Surplus/(Deficit) equals fund balance minus actuarial reserves.

PPO Health Plans: PERS Gold Medicare

In the graph below, total revenues and total expenses are provided for calendar years 2022 and 2023.



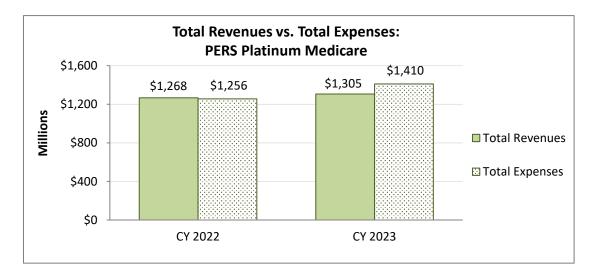


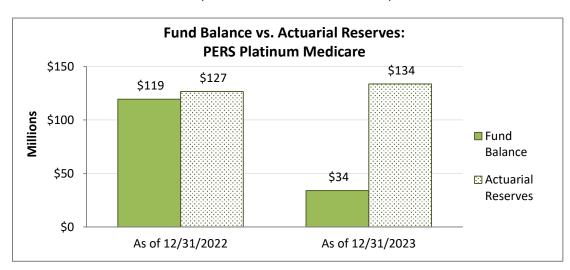
Fund Balance vs Actuarial Reserves, as of 12/31/2023:				
PERS Gold Medicare				
Enrollment	4,610			
Fund Balance *	(\$3,621,468)			
Actuarial Reserves **	\$3,757,626			
Surplus/(Deficit) ***	(\$7,379,094)			
Surplus/(Deficit) PMPM	(\$133.39)			

- * Fund balance accounts for encumbered dollars and other fund allocation adjustments.
- ** Actuarial Reserves for PPO include medical and pharmacy incurred but not reported (IBNR) claim liability, continuity of care liability, administrative liability, and risk-based capital (RBC) components.
- *** Surplus/(Deficit) equals fund balance minus actuarial reserves.

PPO Health Plans: PERS Platinum Medicare

In the graph below, total revenues and total expenses are provided for calendar years 2022 and 2023.

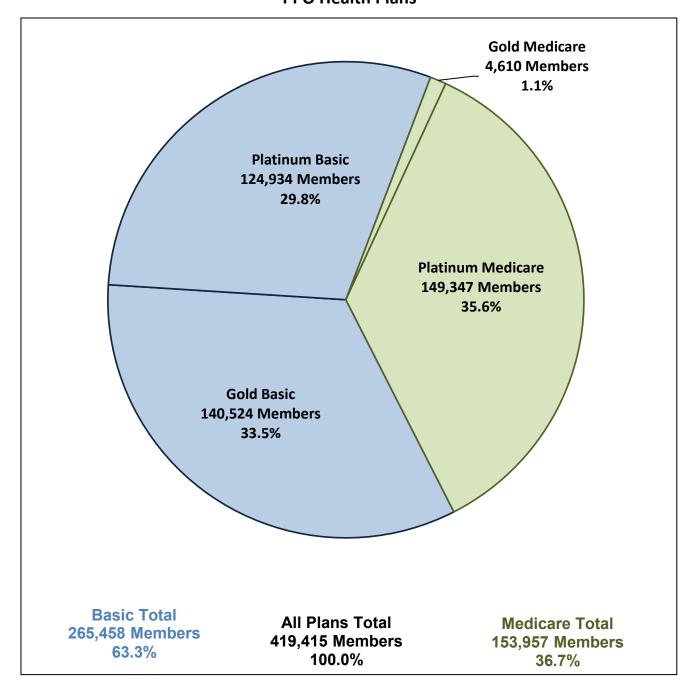




Fund Balance vs Actuarial Reserves, as of 12/31/2023: PERS Platinum Medicare			
Enrollment	149,347		
Fund Balance *	\$34,074,474		
Actuarial Reserves **	\$133,654,658		
Surplus/(Deficit) ***	(\$99,580,184)		
Surplus/(Deficit) PMPM	(\$55.56)		

- * Fund balance accounts for encumbered dollars and other fund allocation adjustments.
- ** Actuarial Reserves for PPO include medical and pharmacy incurred but not reported (IBNR) claim liability, continuity of care liability, administrative liability, and risk-based capital (RBC) components.
- *** Surplus/(Deficit) equals fund balance minus actuarial reserves.

Enrollment As of December 31, 2023 PPO Health Plans



Enrollment				
Plan Name	2021	2022	2023	
PERS Gold Basic	-	130,036	140,524	
PERS Platinum Basic	-	146,992	124,934	
PERS Gold Medicare	-	3,872	4,610	
PERS Platinum Medicare	-	149,101	149,347	
PERSCare Basic	24,806	-	-	
PERS Choice Basic	141,762	-	-	
PERS Select Basic	112,715	-	-	
PERSCare Medicare	66,398	-	-	
PERS Choice and Select Medicare	84,090	=	ı	
Total Basic and Medicare	429,771	430,001	419,415	