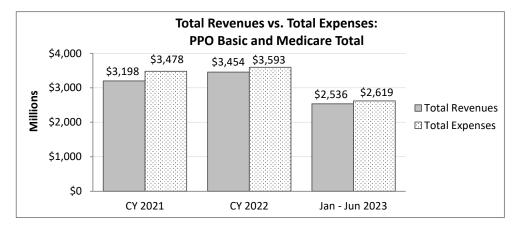
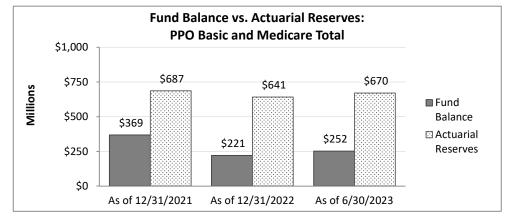
Health Care Fund Status As of June 30, 2023 PPO Health Plans: Basic and Medicare Total

CalPERS converted from a three-plan model to a two-plan model beginning in 2022. The graphs below show historical 2021 data based on the previous three-plan model. Cash flows for 2022 and 2023 are shown for the new two-plan model.



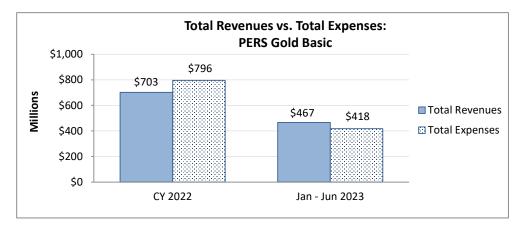


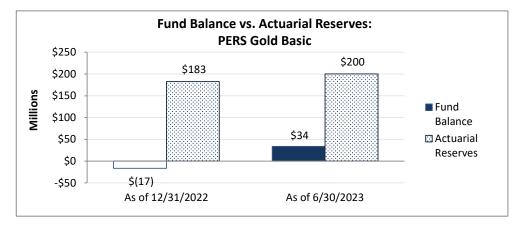
Fund Balance vs Actuarial Reserves, as of 6/30/2023: PPO Basic and Medicare Total				
Enrollment	419,381			
Fund Balance *	\$251,719,093			
Actuarial Reserves **	\$670,378,967			
Surplus/(Deficit) ***	(\$418,659,873)			
Surplus/(Deficit) PMPM	(\$83.19)			

- * Fund balance accounts for encumbered dollars and other fund allocation adjustments.
- ** Actuarial Reserves for PPO include medical and pharmacy incurred but not reported (IBNR) claim liability, continuity of care liability, administrative liability, and risk-based capital (RBC) components.
- *** Surplus/(Deficit) equals fund balance minus actuarial reserves.

Health Care Fund Status As of June 30, 2023 PPO Health Plans: PERS Gold Basic

In the graph below, total revenues and total expenses are provided for calendar year 2022 and January through June 2023.



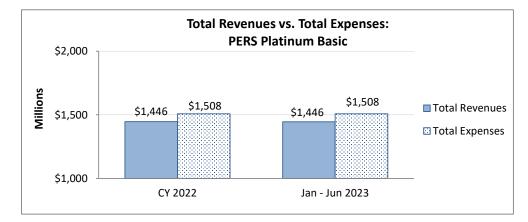


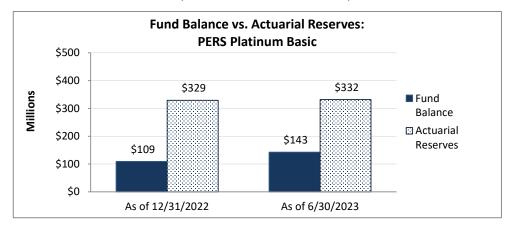
Fund Balance vs Actuarial Reserves, as of 6/30/2023: PERS Gold Basic			
Enrollment	137,983		
Fund Balance *	\$33,707,466		
Actuarial Reserves **	\$200,342,648		
Surplus/(Deficit) ***	(\$166,635,183)		
Surplus/(Deficit) PMPM	(\$100.64)		

- * Fund balance accounts for encumbered dollars and other fund allocation adjustments.
- ** Actuarial Reserves for PPO include medical and pharmacy incurred but not reported (IBNR) claim liability, continuity of care liability, administrative liability, and risk-based capital (RBC) components.
- *** Surplus/(Deficit) equals fund balance minus actuarial reserves.

Health Care Fund Status As of June 30, 2023 PPO Health Plans: PERS Platinum Basic

In the graph below, total revenues and total expenses are provided for calendar year 2022 and January through June 2023.



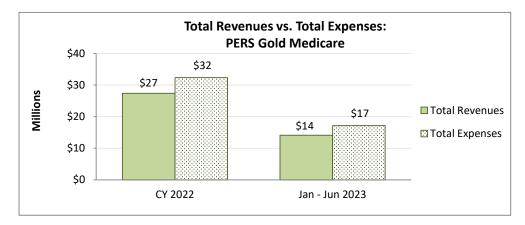


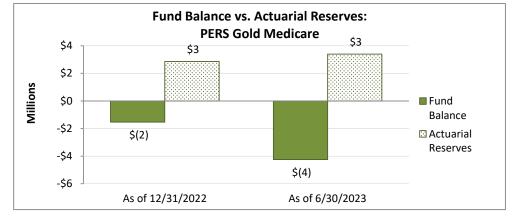
Fund Balance vs Actuarial Reserves, as of 6/30/2023: PERS Platinum Basic				
Enrollment	128,396			
Fund Balance *	\$142,855,465			
Actuarial Reserves **	\$332,290,830			
Surplus/(Deficit) ***	(\$189,435,365)			
Surplus/(Deficit) PMPM	(\$122.95)			

- * Fund balance accounts for encumbered dollars and other fund allocation adjustments.
- ** Actuarial Reserves for PPO include medical and pharmacy incurred but not reported (IBNR) claim liability, continuity of care liability, administrative liability, and risk-based capital (RBC) components.
- *** Surplus/(Deficit) equals fund balance minus actuarial reserves.

Health Care Fund Status As of June 30, 2023 PPO Health Plans: PERS Gold Medicare

In the graph below, total revenues and total expenses are provided for calendar year 2022 and January through June 2023.



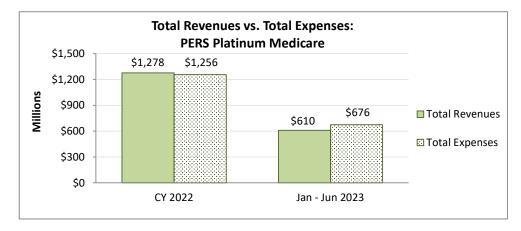


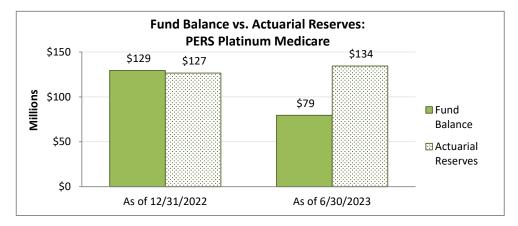
Fund Balance vs Actuarial Reserves, as of 6/30/2023: PERS Gold Medicare			
Enrollment	4,273		
Fund Balance *	(\$4,248,408)		
Actuarial Reserves **	\$3,398,745		
Surplus/(Deficit) ***	(\$7,647,153)		
Surplus/(Deficit) PMPM	(\$149.14)		

- * Fund balance accounts for encumbered dollars and other fund allocation adjustments.
- ** Actuarial Reserves for PPO include medical and pharmacy incurred but not reported (IBNR) claim liability, continuity of care liability, administrative liability, and risk-based capital (RBC) components.
- *** Surplus/(Deficit) equals fund balance minus actuarial reserves.

Health Care Fund Status As of June 30, 2023 PPO Health Plans: PERS Platinum Medicare

In the graph below, total revenues and total expenses are provided for calendar year 2022 and January through June 2023.

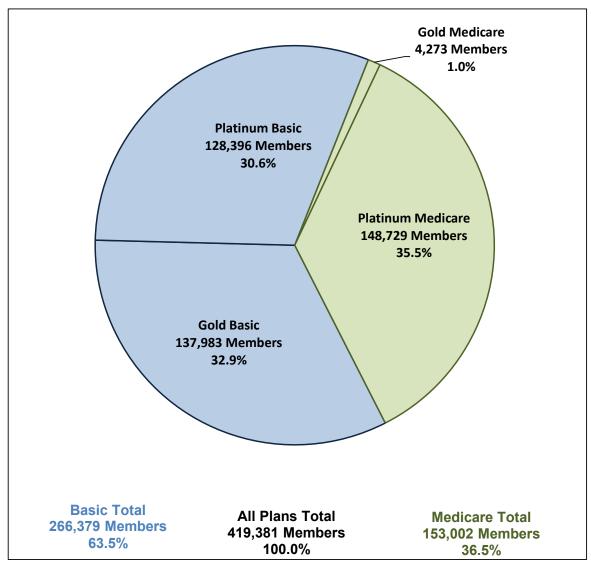




Fund Balance vs Actuarial Reserves, as of 6/30/2023: PERS Platinum Medicare				
Enrollment	148,729			
Fund Balance *	\$79,404,571			
Actuarial Reserves **	\$134,346,744			
Surplus/(Deficit) ***	(\$54,942,173)			
Surplus/(Deficit) PMPM	(\$30.78)			

- * Fund balance accounts for encumbered dollars and other fund allocation adjustments.
- ** Actuarial Reserves for PPO include medical and pharmacy incurred but not reported (IBNR) claim liability, continuity of care liability, administrative liability, and risk-based capital (RBC) components.
- *** Surplus/(Deficit) equals fund balance minus actuarial reserves.

Enrollment As of June 30, 2023 PPO Health Plans



Enrollment				
Plan Name	2021	2022	2023	
PERS Gold Basic	-	130,036	137,983	
PERS Platinum Basic	-	146,992	128,396	
PERS Gold Medicare	-	3,872	4,273	
PERS Platinum Medicare	-	149,101	148,729	
PERSCare Basic	24,806	-	-	
PERS Choice Basic	141,762	-	-	
PERS Select Basic	112,715	-	-	
PERSCare Medicare	66,398	-	-	
PERS Choice and Select Medicare	84,090	-	-	
Total Basic and Medicare	429,771	430,001	419,381	