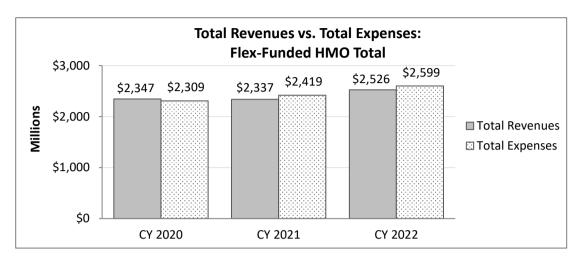
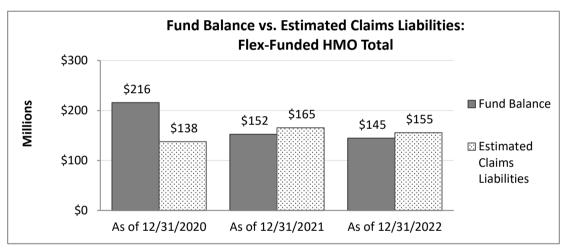
### Health Care Fund Status As of December 31, 2022 Flex-Funded HMO Health Plans Total

In the graph below, total revenue and total cost are provided for each calendar year for 2020, 2021, and 2022.



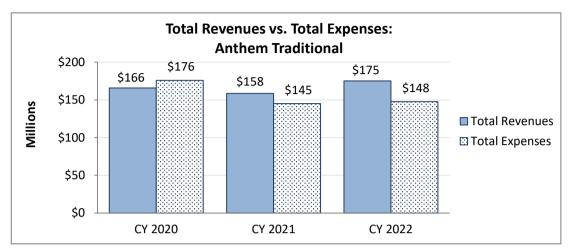


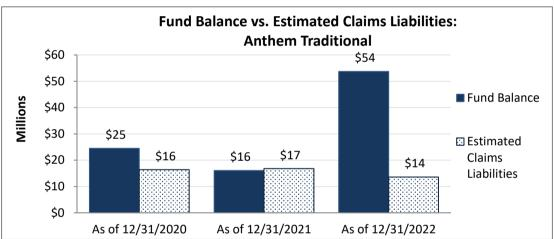
Fund Balance vs Actuarial Reserves, as of 12/31/2022:  Flex-Funded HMO Total		
Enrollment	286,161	
Fund Balance *	\$144,574,791	
Estimated Claims Liabilities **	\$155,342,594	
Surplus/(Deficit) ***	(\$10,767,803)	
Surplus/(Deficit) PMPM	(\$3.14)	

- \* Fund balance accounts for encumbered dollars for all expenses related to the final accounting for the 2020 and projections for the 2021 contract year, 2022 contract year, other expenses, and the Health Care Fund adjustment to reduce 2022 premiums for Basic HMO plans.
- \*\* Estimated Claims Liabilities for HMO include medical and pharmacy incurred but not reported (IBNR) liability
- \*\*\* Surplus/(Deficit) equals fund balance, less encumbered dollars and Estimated Claims Liabilities.

# Health Care Fund Status As of December 31, 2022 Flex-Funded HMO Health Plans: Anthem Traditional

In the graph below, total revenue and total cost are provided for each calendar year for 2020, 2021, and 2022.



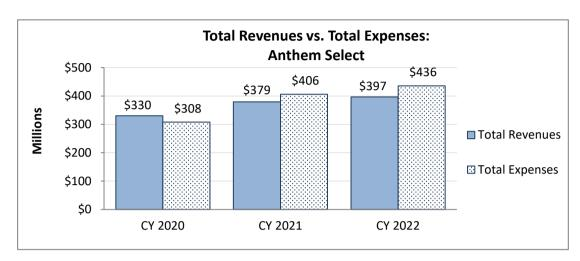


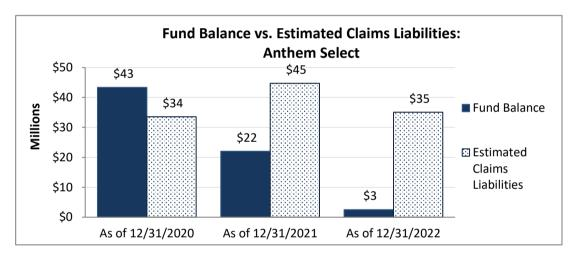
Fund Balance vs Actuarial Reserves, as of 12/31/2022: Anthem Traditional		
Enrollment	11,202	
Fund Balance *	\$53,752,198	
Estimated Claims Liabilities **	\$13,620,578	
Surplus/(Deficit) ***	\$40,131,620	
Surplus/(Deficit) PMPM	\$298.55	

- \* Fund balance accounts for encumbered dollars for all expenses related to the final accounting for the 2020 and the projections for the 2021 contract year, 2022 contract year, other expenses, and the Health Care Fund adjustment to reduce 2022 premiums.
- \*\* Estimated Claims Liabilities for HMO include medical and pharmacy incurred but not reported (IBNR) liability.
- \*\*\* Surplus/(Deficit) equals fund balance, less encumbered dollars and Estimated Claims Liabilities.

### Health Care Fund Status As of December 31, 2022 Flex-Funded HMO Health Plans: Anthem Select

In the graph below, total revenue and total cost are provided for each calendar year for 2020, 2021, and 2022.



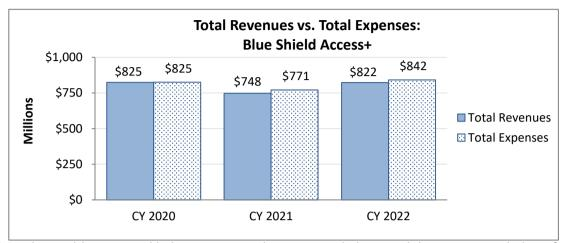


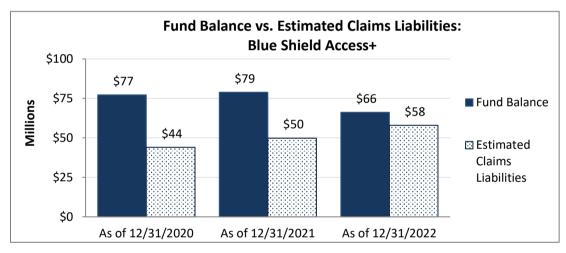
Fund Balance vs Actuarial Reserves, as of 12/31/2022: Anthem Select		
Enrollment	48,913	
Fund Balance *	\$2,530,218	
Estimated Claims Liabilities **	\$35,064,700	
Surplus/(Deficit) ***	(\$32,534,482)	
Surplus/(Deficit) PMPM	(\$55.43)	

- \* Fund balance accounts for encumbered dollars for all expenses related to the final accounting for the 2020 and projections for the 2021 contract year, 2022 contract year, other expenses, and the Health Care Fund adjustment to reduce 2022 premium.
- \*\* Estimated Claims Liabilities for HMO include medical and pharmacy incurred but not reported (IBNR) liability.
- \*\*\* Surplus/(Deficit) equals fund balance, less encumbered dollars and Estimated Claims Liabilities.

### Health Care Fund Status As of December 31, 2022 Flex-Funded HMO Health Plans: Blue Shield Access+

In the graph below, total revenue and total cost are provided for each calendar year for 2020, 2021, and 2022.



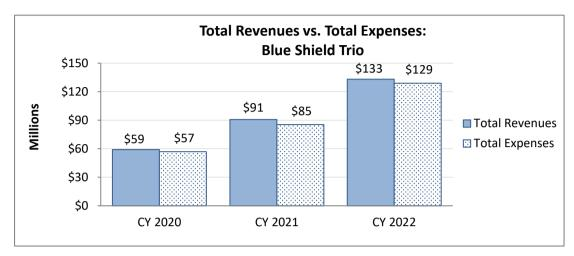


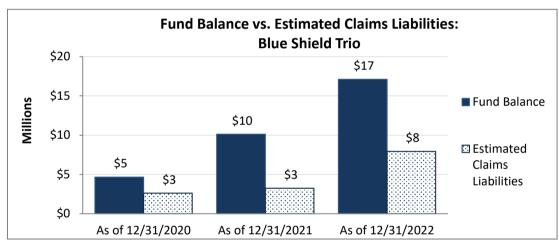
Fund Balance vs Actuarial Reserves, as of 12/31/2022:  Blue Shield Access+		
Enrollment	79,179	
Fund Balance *	\$66,230,574	
Estimated Claims Liabilities **	\$57,968,224	
Surplus/(Deficit) ***	\$8,262,350	
Surplus/(Deficit) PMPM	\$8.70	

- \* Fund balance accounts for encumbered dollars for all expenses related to the final accounting for the 2020 and projections for the 2021 contract year, 2022 contract year, and other expenses.
- \*\* Estimated Claims Liabilities for HMO include medical and pharmacy incurred but not reported (IBNR) liability.
- \*\*\* Surplus/(Deficit) equals fund balance, less encumbered dollars and Estimated Claims Liabilities.

# Health Care Fund Status As of December 31, 2022 Flex-Funded HMO Health Plans: Blue Shield Trio

In the graph below, total revenue and total cost are provided for each calendar year for 2020, 2021, and 2022.



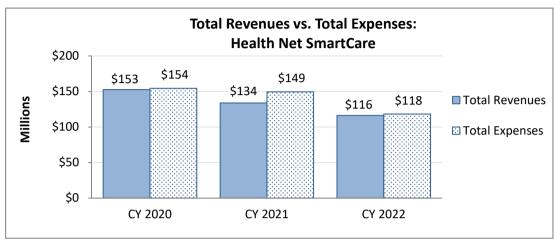


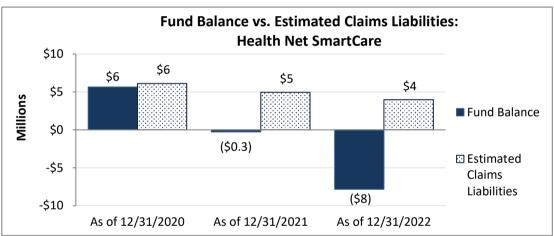
Fund Balance vs Actuarial Reserves, as of 12/31/2022: Blue Shield Trio		
Enrollment	18,890	
Fund Balance *	\$17,125,340	
Estimated Claims Liabilities **	\$7,919,564	
Surplus/(Deficit) ***	\$9,205,776	
Surplus/(Deficit) PMPM	\$40.61	

- \* Fund balance accounts for encumbered dollars for all expenses related to the final accounting for the 2020 and projections for the 2021 contract year, 2022 contract year, other expenses, and the Health Care Fund adjustment to reduce 2022 premium.
- \*\* Estimated Claims Liabilities for HMO include medical and pharmacy incurred but not reported (IBNR) liability.
- \*\*\* Surplus/(Deficit) equals fund balance, less encumbered dollars and Estimated Claims Liabilities.

### Health Care Fund Status As of December 31, 2022 Flex-Funded HMO Health Plans: Health Net SmartCare

In the graph below, total revenue and total cost are provided for each calendar year for 2020, 2021, and 2022.



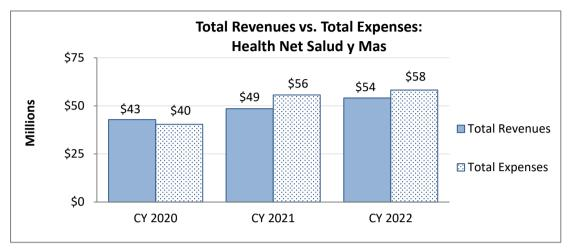


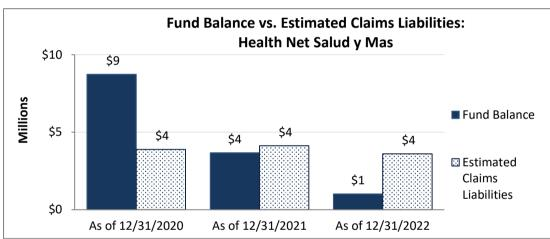
Fund Balance vs Actuarial Reserves, as of 12/31/2022:  Health Net SmartCare		
Enrollment	9,983	
Fund Balance *	(\$7,834,258)	
Estimated Claims Liabilities **	\$3,989,818	
Surplus/(Deficit) ***	(\$11,824,077)	
Surplus/(Deficit) PMPM	(\$98.70)	

- \* Fund balance accounts for encumbered dollars for all expenses related to the final accounting for the 2020 and projections for the 2021 contract year, 2022 contract year, and other expenses.
- \*\* Estimated Claims Liabilities for HMO include medical and pharmacy incurred but not reported (IBNR) liability.
- \*\*\* Surplus/(Deficit) equals fund balance, less encumbered dollars and Estimated Claims Liabilities.

#### Health Care Fund Status As of December 31, 2022 Flex-Funded HMO Health Plans: Health Net Salud y Mas

In the graph below, total revenue and total cost are provided for each calendar year for 2020, 2021, and 2022.



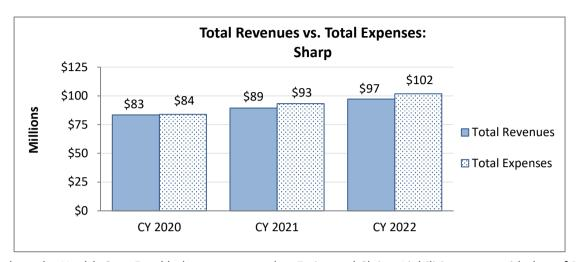


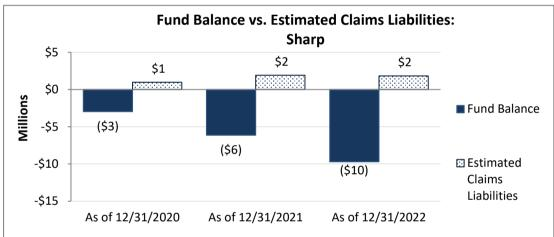
Fund Balance vs Actuarial Reserves, as of 12/31/2022:  Health Net Salud y Mas		
Enrollment	12,729	
Fund Balance *	\$1,019,980	
Estimated Claims Liabilities **	\$3,604,797	
Surplus/(Deficit) ***	(\$2,584,817)	
Surplus/(Deficit) PMPM	(\$16.92)	

- \* Fund balance accounts for encumbered dollars for all expenses related to the final accounting for the 2020 and projections for the 2021 contract year, 2022 contract year, other expenses, and the Health Care Fund adjustment to reduce 2022 premium.
- \*\* Estimated Claims Liabilities for HMO include medical and pharmacy incurred but not reported (IBNR) liability.
- \*\*\* Surplus/(Deficit) equals fund balance, less encumbered dollars and Estimated Claims Liabilities.

# Health Care Fund Status As of December 31, 2022 Flex-Funded HMO Health Plans: Sharp

In the graph below, total revenue and total cost are provided for each calendar year for 2020, 2021, and 2022.



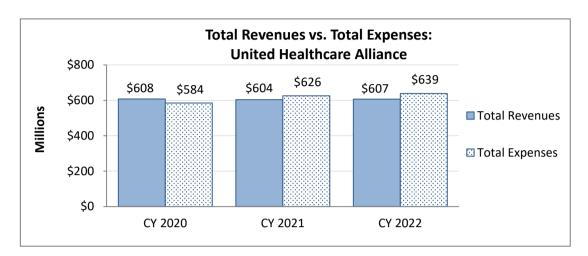


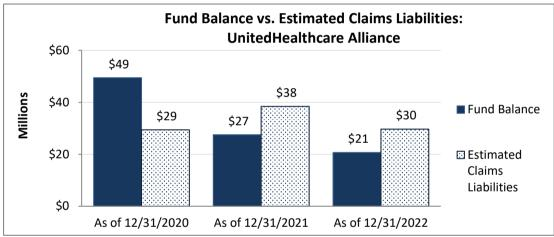
Fund Balance vs Actuarial Reserves, as of 12/31/2022: Sharp		
Enrollment	14,689	
Fund Balance *	(\$9,701,411)	
Estimated Claims Liabilities **	\$1,831,222	
Surplus/(Deficit) ***	(\$11,532,633)	
Surplus/(Deficit) PMPM	(\$65.43)	

- \* Fund balance accounts for encumbered dollars for all expenses related to the final accounting for the 2020 and projections for 2021 contract year and other expenses.
- \*\* Estimated Claims Liabilities for HMO include medical and pharmacy incurred but not reported (IBNR) liability.
- \*\*\* Surplus/(Deficit) equals fund balance, less encumbered dollars and Estimated Claims Liabilities.

### Health Care Fund Status As of December 31, 2022 Flex-Funded HMO Health Plans: UnitedHealthcare Alliance

In the graph below, total revenue and total cost are provided for each calendar year for 2020, 2021, and 2022.



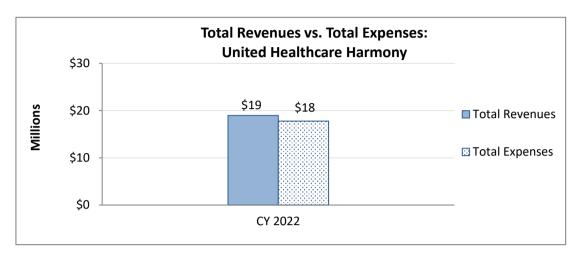


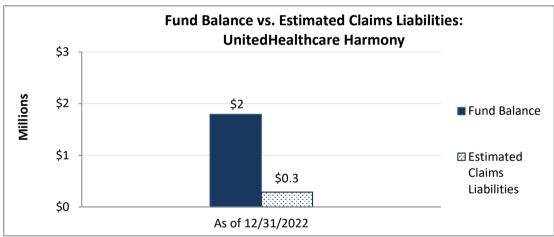
Fund Balance vs Actuarial Reserves, as of 12/31/2022: UnitedHealthcare Alliance		
Enrollment	73,723	
Fund Balance *	\$20,675,402	
Estimated Claims Liabilities **	\$29,698,500	
Surplus/(Deficit) ***	(\$9,023,098)	
Surplus/(Deficit) PMPM	(\$10.20)	

- \* Fund balance accounts for encumbered dollars for all expenses related to the final accounting for the 2020 and projections for the 2021 contract year, 2022 contract year, other expenses, and the Health Care Fund adjustment to reduce 2022 premium.
- \*\* Estimated Claims Liabilities for HMO include medical and pharmacy incurred but not reported (IBNR) liability.
- \*\*\* Surplus/(Deficit) equals fund balance, less encumbered dollars and Estimated Claims Liabilities.

### Health Care Fund Status As of December 31, 2022 Flex-Funded HMO Health Plans: UnitedHealthcare Harmony

In the graph below, total revenue and total cost are provided for each calendar year for 2020, 2021, and 2022.



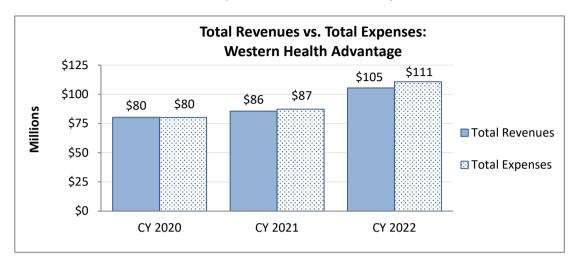


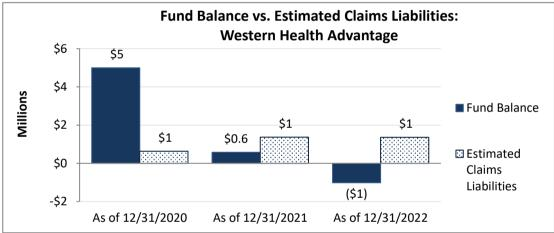
Fund Balance vs Actuarial Reserves, as of 12/31/2022: UnitedHealthcare Harmony		
Enrollment	3,000	
Fund Balance *	\$1,792,293	
Estimated Claims Liabilities **	\$286,515	
Surplus/(Deficit) ***	\$1,505,778	
Surplus/(Deficit) PMPM	\$41.83	

- \* Fund balance accounts for encumbered dollars for all expenses related to the final accounting for the 2020 and projections for 2021 contract year, other expenses, and the Health Care Fund adjustment to reduce 2022 premium.
- \*\* Estimated Claims Liabilities for HMO include medical and pharmacy incurred but not reported (IBNR) liability.
- \*\*\* Surplus/(Deficit) equals fund balance, less encumbered dollars and Estimated Claims Liabilities.

#### Health Care Fund Status As of December 31, 2022 Flex-Funded HMO Health Plans: Western Health Advantage

In the graph below, total revenue and total cost are provided for each calendar year for 2020, 2021, and 2022.

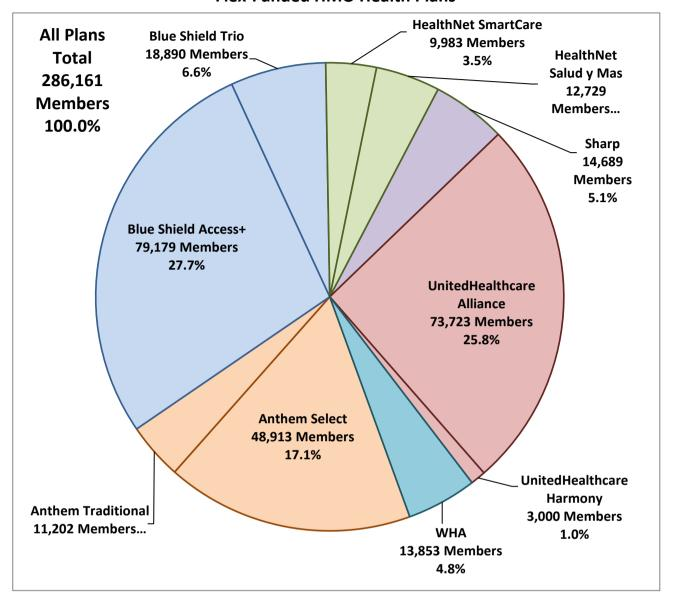




Fund Balance vs Actuarial Reserves, as of 12/31/2022: Western Health Advantage		
Enrollment	13,853	
Fund Balance *	(\$1,015,544)	
Estimated Claims Liabilities **	\$1,358,676	
Surplus/(Deficit) ***	(\$2,374,220)	
Surplus/(Deficit) PMPM	(\$14.28)	

- \* Fund balance accounts for encumbered dollars for all expenses related to the final accounting for the 2020 and projections for 2021 contract year, 2022 contract year, other expenses, and the Health Care Fund adjustment to reduce 2022 premium.
- \*\* Estimated Claims Liabilities for HMO include medical and pharmacy incurred but not reported (IBNR) liability.
- \*\*\* Surplus/(Deficit) equals fund balance, less encumbered dollars and Estimated Claims Liabilities.

# Enrollment As of December 31, 2022 Flex-Funded HMO Health Plans



Enrollment			
Plan Name	2020	2021	2022
Anthem Select	44,590	49,701	48,913
Anthem Traditional	14,275	12,571	11,202
Blue Shield Access+	88,854	77,383	79,179
Blue Shield Trio	9,071	13,334	18,890
Health Net Salud y Mas	11,150	11,919	12,729
Health Net SmartCare	16,954	13,865	9,983
Sharp	14,259	14,728	14,689
UnitedHealthcare Alliance	86,572	81,707	73,723
UnitedHealthcare Harmony	-	-	3,000
Western Health Advantage	11,132	11,422	13,853
Total Flex-Funded HMO	296,857	286,630	286,161