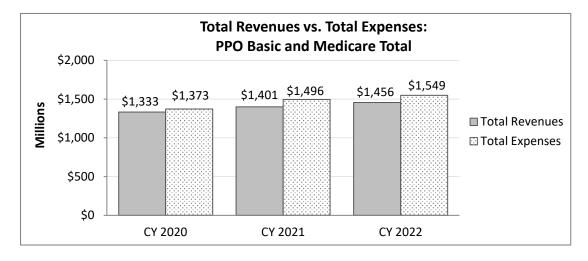
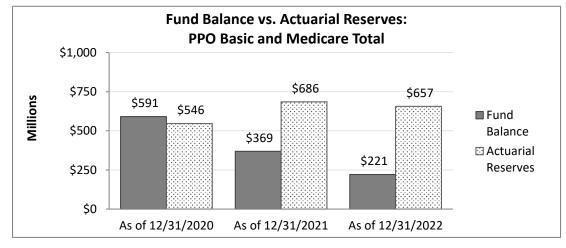
Health Care Fund Status As of December 31, 2022 PPO Health Plans: Basic and Medicare Total

CalPERS converted from a three-plan model to a two-plan model beginning in 2022. The graphs below show historical 2020 and 2021 data based on the previous three-plan model. Cash flows for 2022 are shown for the new two-plan model.



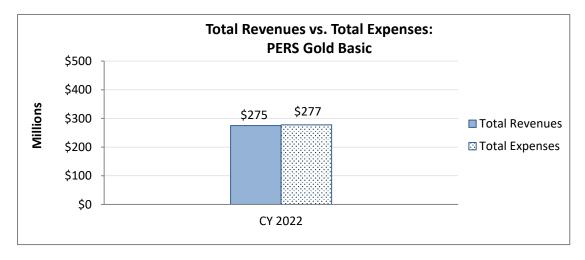


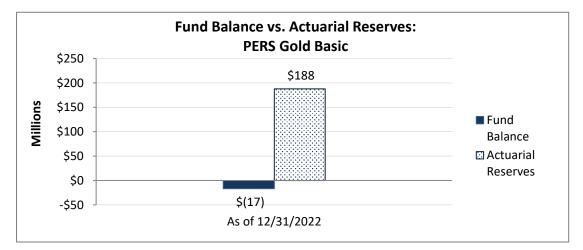
Fund Balance vs Actuarial Reserves, as of 12/31/2022: PPO Basic and Medicare Total				
Enrollment	430,001			
Fund Balance *	\$220,789,338			
Actuarial Reserves **	\$656,787,435			
Surplus/(Deficit) ***	(\$435,998,097)			
Surplus/(Deficit) PMPM	(\$84.50)			

- * Fund balance accounts for other fund allocation adjustments and the Health Care Fund adjustment to reduce premiums for PPO Basic and Medicare plans in 2022.
- ** Actuarial Reserves for PPO include medical and pharmacy incurred but not reported (IBNR) claim liability, continuity of care liability, administrative liability, and risk-based capital (RBC) components.
- *** Surplus/(Deficit) equals fund balance minus actuarial reserves.

Health Care Fund Status As of December 31, 2022 PPO Health Plans: PERS Gold Basic

In the graph below, total revenues and total expenses are provided for calendar year 2022.



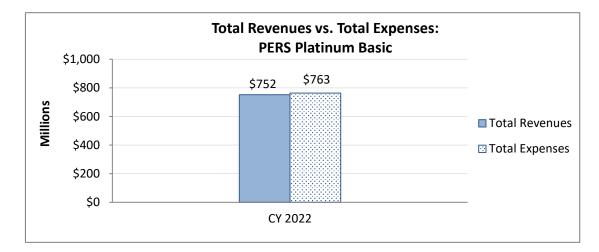


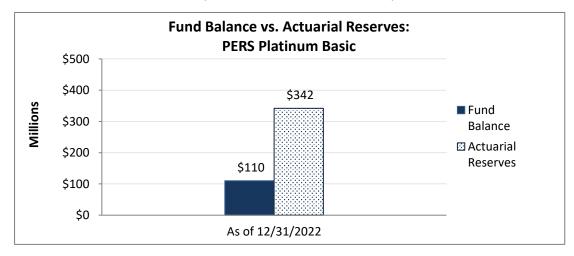
Fund Balance vs Actuarial Reserves, as of 12/31/2022: PERS Gold Basic			
Enrollment	130,036		
Fund Balance *	-\$16,589,222		
Actuarial Reserves **	\$187,936,577		
Surplus/(Deficit) ***	(\$204,525,799)		
Surplus/(Deficit) PMPM	(\$131.07)		

- * Fund balance accounts for other fund allocation adjustments and the Health Care Fund adjustment to reduce 2022 premiums.
- ** Actuarial Reserves for PPO include medical and pharmacy incurred but not reported (IBNR) claim liability, continuity of care liability, administrative liability, and risk-based capital (RBC) components.
- *** Surplus/(Deficit) equals fund balance minus actuarial reserves.

Health Care Fund Status As of December 31, 2022 PPO Health Plans: PERS Platinum Basic

In the graph below, total revenues and total expenses are provided for calendar year 2022.



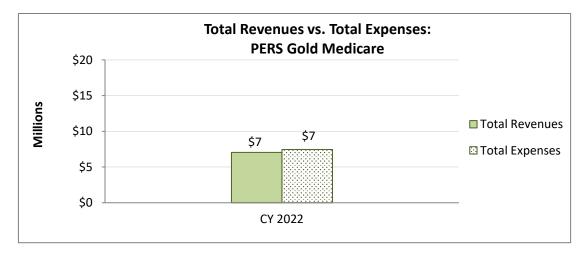


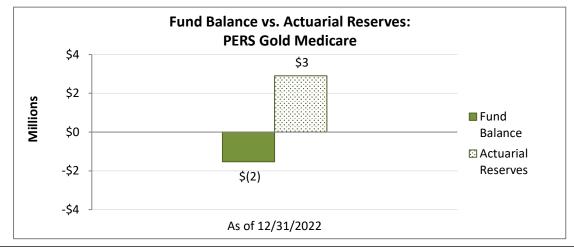
Fund Balance vs Actuarial Reserves, as of 12/31/2022: PERS Platinum Basic			
Enrollment	146,922		
Fund Balance *	\$109,809,351		
Actuarial Reserves **	\$342,086,417		
Surplus/(Deficit) ***	(\$232,277,065)		
Surplus/(Deficit) PMPM	(\$131.75)		

- * Fund balance accounts for other fund allocation adjustments and the Health Care Fund adjustment to reduce 2022 premiums.
- ** Actuarial Reserves for PPO include medical and pharmacy incurred but not reported (IBNR) claim liability, continuity of care liability, administrative liability, and risk-based capital (RBC) components.
- *** Surplus/(Deficit) equals fund balance minus actuarial reserves.

Health Care Fund Status As of December 31, 2022 PPO Health Plans: PERS Gold Medicare

In the graph below, total revenues and total expenses are provided for calendar year 2022.



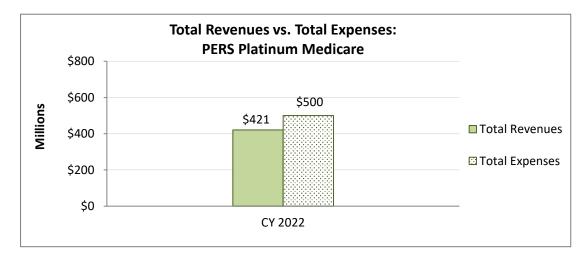


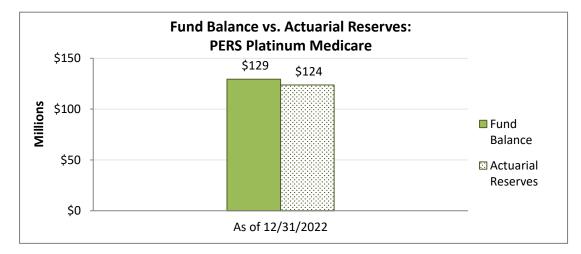
Fund Balance vs Actuarial Reserves, as of 12/31/2022: PERS Gold Medicare			
Enrollment	3,872		
Fund Balance *	(\$1,527,887)		
Actuarial Reserves **	\$2,904,684		
Surplus/(Deficit) ***	(\$4,432,571)		
Surplus/(Deficit) PMPM	(\$95.40)		

- * Fund balance accounts for other fund allocation adjustments and the Health Care Fund adjustment to reduce 2022 premiums.
- ** Actuarial Reserves for PPO include medical and pharmacy incurred but not reported (IBNR) claim liability, continuity of care liability, administrative liability, and risk-based capital (RBC) components.
- *** Surplus/(Deficit) equals fund balance minus actuarial reserves.

Health Care Fund Status As of December 31, 2022 PPO Health Plans: PERS Platinum Medicare

In the graph below, total revenues and total expenses are provided for calendar year 2022.

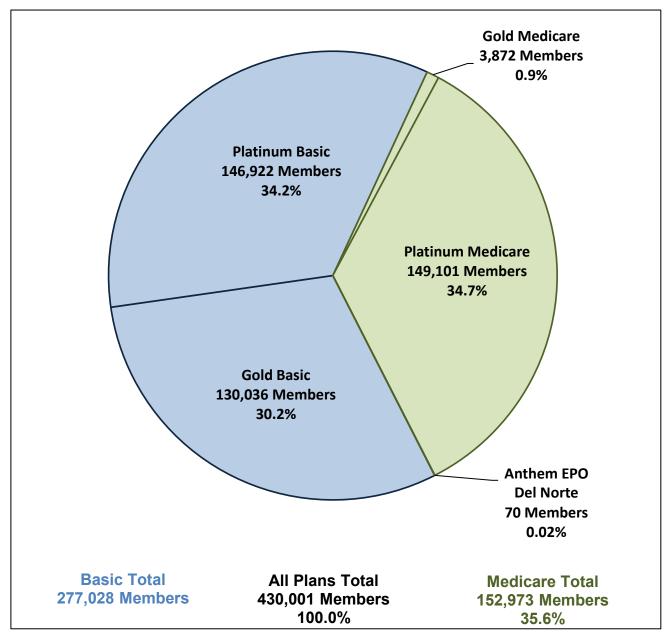




Fund Balance vs Actuarial Reserves, as of 12/31/2022: PERS Platinum Medicare				
Enrollment	146,922			
Fund Balance *	\$129,427,693			
Actuarial Reserves **	\$123,655,435			
Surplus/(Deficit) ***	\$5,772,257			
Surplus/(Deficit) PMPM	\$3.27			

- * Fund balance accounts for other fund allocation adjustments and the Health Care Fund adjustment to reduce 2022 premiums.
- ** Actuarial Reserves for PPO include medical and pharmacy incurred but not reported (IBNR) claim liability, continuity of care liability, administrative liability, and risk-based capital (RBC) components.
- *** Surplus/(Deficit) equals fund balance minus actuarial reserves.

Enrollment As of December 31, 2022 PPO Health Plans



Enrollment				
Plan Name	2020	2021	2022	
Anthem EPO Del Norte	91	80	70	
PERS Gold Basic	-	-	130,036	
PERS Platinum Basic	-	-	146,922	
PERS Gold Medicare	-	-	3,872	
PERS Platinum Medicare	-	-	149,101	
PERSCare Basic	27,924	24,806	-	
PERS Choice Basic	146,227	141,762	-	
PERS Select Basic	98,599	112,715	-	
PERSCare Medicare	65,424	66,398	-	
PERS Choice and Select Medicare	81,084	84,090	-	
Total Basic and Medicare	419,349	429,851	430,001	