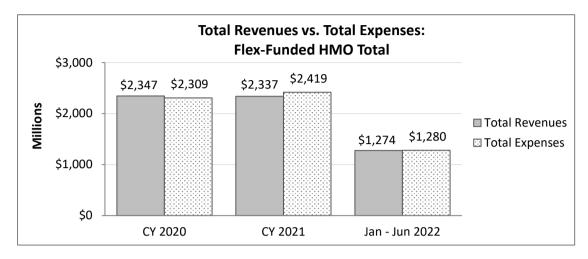
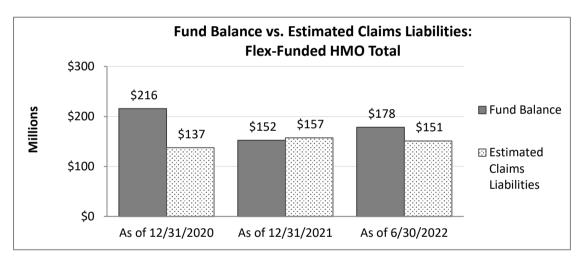
Health Care Fund Status As of June 30, 2022 Flex-Funded HMO Health Plans Total

In the graph below, total revenues and total expenses are provided for the full calendar years for 2020 and 2021 while 2022 only includes cash flows for January through June 2022.





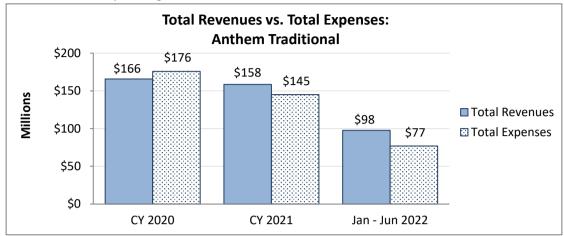
Fund Balance vs Actuarial Reserves, as of 6/30/2022: Flex-Funded HMO Total		
Enrollment	285,815	
Fund Balance *	\$178,370,982	
Estimated Claims Liabilities **	\$150,798,531	
Surplus/(Deficit) ***	\$27,572,450	
Surplus/(Deficit) PMPM	\$8.04	

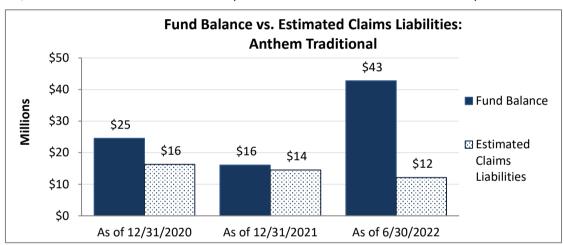
- * Fund balance accounts for encumbered dollars for all expenses related to the final accounting for the 2020 and projections for 2021 contract year, other expenses, and the Health Care Fund adjustment to reduce 2022 premiums for Basic HMO plans.
- ** Estimated Claims Liabilities for HMO include medical and pharmacy incurred but not reported (IBNR) liability
- *** Surplus/(Deficit) equals fund balance, less encumbered dollars and Estimated Claims Liabilities.

Health Care Fund Status As of June 30, 2022

Flex-Funded HMO Health Plans: Anthem Traditional

In the graph below, total revenues and total expenses are provided for the full calendar years for 2020 and 2021 while 2022 only includes cash flows for January through June 2022.



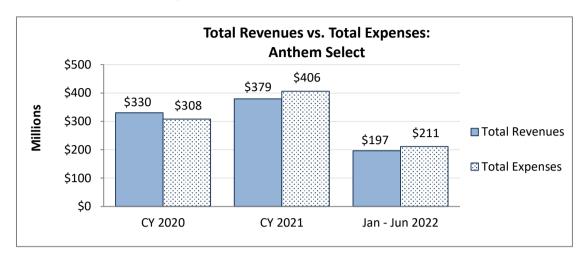


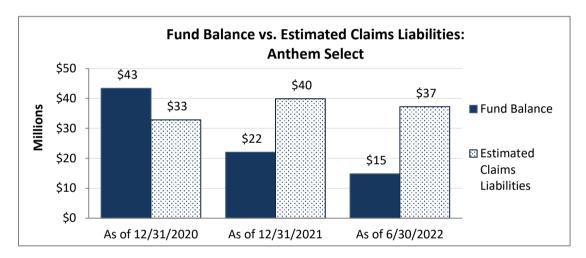
Fund Balance vs Actuarial Reserves, as of 6/30/2022: Anthem Traditional		
Enrollment	11,192	
Fund Balance *	\$42,765,061	
Estimated Claims Liabilities **	\$12,127,906	
Surplus/(Deficit) ***	\$30,637,155	
Surplus/(Deficit) PMPM	\$228.12	

- * Fund balance accounts for encumbered dollars for all expenses related to the final accounting for the 2020 and the projections for the 2021 contract year, other expenses, and the Health Care Fund adjustment to reduce 2022 premiums.
- ** Estimated Claims Liabilities for HMO include medical and pharmacy incurred but not reported (IBNR) liability.
- *** Surplus/(Deficit) equals fund balance, less encumbered dollars and Estimated Claims Liabilities.

Health Care Fund Status As of June 30, 2022 Flex-Funded HMO Health Plans: Anthem Select

In the graph below, total revenues and total expenses are provided for the full calendar years for 2020 and 2021 while 2022 only includes cash flows for January through June 2022.



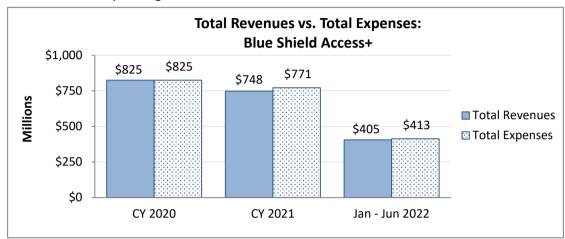


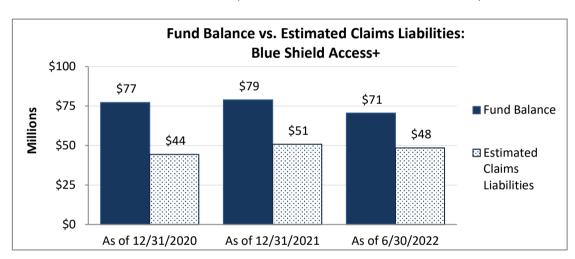
Fund Balance vs Actuarial Reserves, as of 6/30/2022: Anthem Select		
Enrollment	48,048	
Fund Balance *	\$14,818,518	
Estimated Claims Liabilities **	\$37,275,309	
Surplus/(Deficit) ***	(\$22,456,791)	
Surplus/(Deficit) PMPM	(\$38.95)	

- * Fund balance accounts for encumbered dollars for all expenses related to the final accounting for the 2020 and projections for the 2021 contract year, other expenses, and the Health Care Fund adjustment to reduce 2022 premium.
- ** Estimated Claims Liabilities for HMO include medical and pharmacy incurred but not reported (IBNR) liability.
- *** Surplus/(Deficit) equals fund balance, less encumbered dollars and Estimated Claims Liabilities.

Health Care Fund Status As of June 30, 2022 Flex-Funded HMO Health Plans: Blue Shield Access+

In the graph below, total revenues and total expenses are provided for the full calendar years for 2020 and 2021 while 2022 only includes cash flows for January through June 2022.





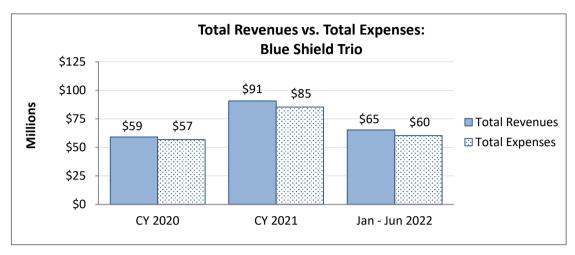
Fund Balance vs Actuarial Reserves, as of 6/30/2022: Blue Shield Access+		
Enrollment	79,175	
Fund Balance *	\$70,507,033	
Estimated Claims Liabilities **	\$48,446,242	
Surplus/(Deficit) ***	\$22,060,791	
Surplus/(Deficit) PMPM	\$23.22	

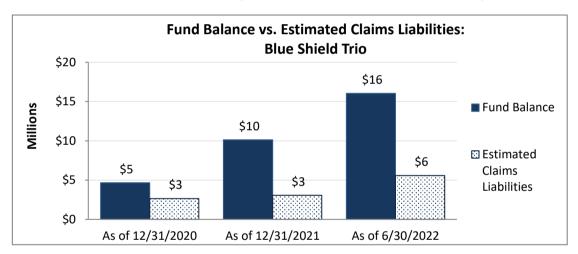
- * Fund balance accounts for encumbered dollars for all expenses related to the final accounting for the 2020 and projections for 2021 contract year and other expenses.
- ** Estimated Claims Liabilities for HMO include medical and pharmacy incurred but not reported (IBNR) liability.
- *** Surplus/(Deficit) equals fund balance, less encumbered dollars and Estimated Claims Liabilities.

Health Care Fund Status As of June 30, 2022

Flex-Funded HMO Health Plans: Blue Shield Trio

In the graph below, total revenues and total expenses are provided for the full calendar years for 2020 and 2021 while 2022 only includes cash flows for January through June 2022.



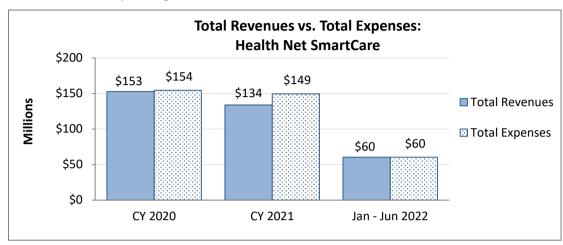


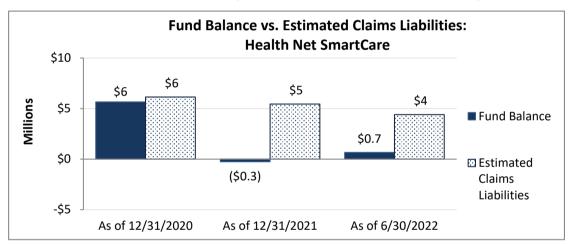
Fund Balance vs Actuarial Reserves, as of 6/30/2022: Blue Shield Trio		
Enrollment	18,068	
Fund Balance *	\$16,043,093	
Estimated Claims Liabilities **	\$5,569,730	
Surplus/(Deficit) ***	\$10,473,363	
Surplus/(Deficit) PMPM	\$48.31	

- * Fund balance accounts for encumbered dollars for all expenses related to the final accounting for the 2020 and projections for the 2021 contract year, other expenses, and the Health Care Fund adjustment to reduce 2022 premium.
- ** Estimated Claims Liabilities for HMO include medical and pharmacy incurred but not reported (IBNR) liability.
- *** Surplus/(Deficit) equals fund balance, less encumbered dollars and Estimated Claims Liabilities.

Health Care Fund Status As of June 30, 2022 Flex-Funded HMO Health Plans: Health Net SmartCare

In the graph below, total revenues and total expenses are provided for the full calendar years for 2020 and 2021 while 2022 only includes cash flows for January through June 2022.



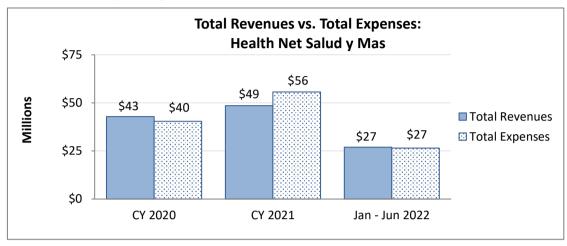


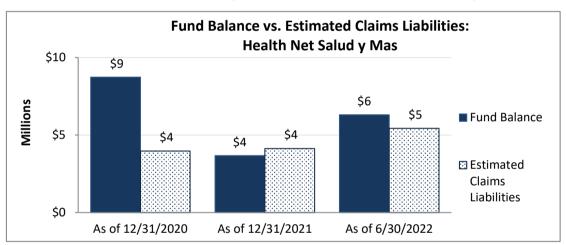
Fund Balance vs Actuarial Reserves, as of 6/30/2022: Health Net SmartCare		
Enrollment	10,375	
Fund Balance *	\$658,564	
Estimated Claims Liabilities **	\$4,410,492	
Surplus/(Deficit) ***	(\$3,751,928)	
Surplus/(Deficit) PMPM	(\$30.14)	

- * Fund balance accounts for encumbered dollars for all expenses related to the final accounting for the 2020 and projections for 2021 contract year and other expenses.
- ** Estimated Claims Liabilities for HMO include medical and pharmacy incurred but not reported (IBNR) liability
- *** Surplus/(Deficit) equals fund balance, less encumbered dollars and Estimated Claims Liabilities.

Health Care Fund Status As of June 30, 2022 Flex-Funded HMO Health Plans: Health Net Salud y Mas

In the graph below, total revenues and total expenses are provided for the full calendar years for 2020 and 2021 while 2022 only includes cash flows for January through June 2022.



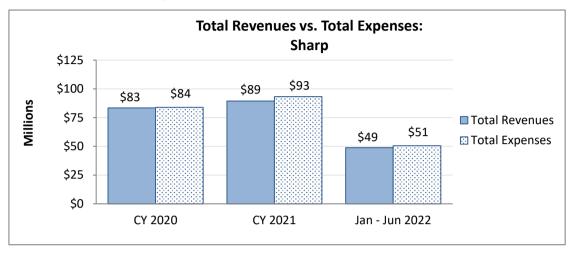


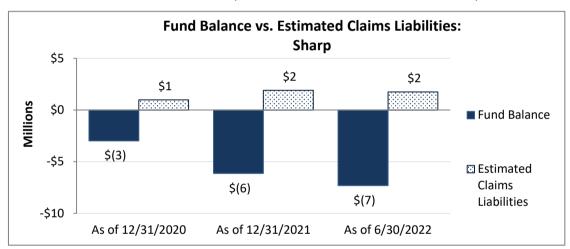
Fund Balance vs Actuarial Reserves, as of 6/30/2022:		
Health Net Salud y Mas		
Enrollment	12,716	
Fund Balance *	\$6,312,492	
Estimated Claims Liabilities **	\$5,430,946	
Surplus/(Deficit) ***	\$881,546	
Surplus/(Deficit) PMPM	\$5.78	

- * Fund balance accounts for encumbered dollars for all expenses related to the final accounting for the 2020 and projections for the 2021 contract year, other expenses, and the Health Care Fund adjustment to reduce 2022 premium.
- ** Estimated Claims Liabilities for HMO include medical and pharmacy incurred but not reported (IBNR) liability.
- *** Surplus/(Deficit) equals fund balance, less encumbered dollars and Estimated Claims Liabilities.

Health Care Fund Status As of June 30, 2022 Flex-Funded HMO Health Plans: Sharp

In the graph below, total revenues and total expenses are provided for the full calendar years for 2020 and 2021 while 2022 only includes cash flows for January through June 2022.



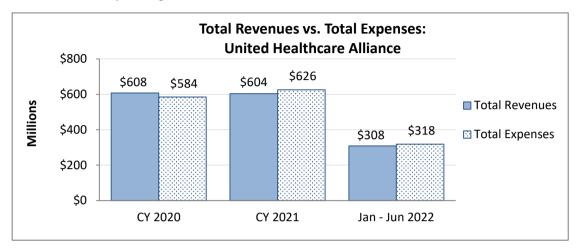


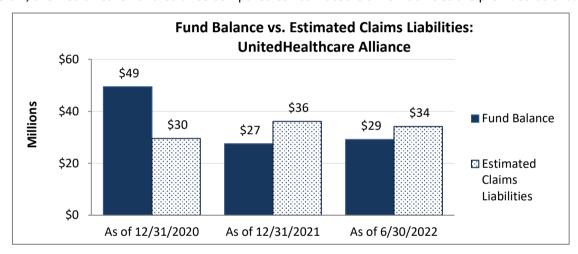
Fund Balance vs Actuarial Reserves, as of 6/30/2022: Sharp		
Enrollment	14,706	
Fund Balance *	(\$7,312,013)	
Estimated Claims Liabilities **	\$1,740,297	
Surplus/(Deficit) ***	(\$9,052,310)	
Surplus/(Deficit) PMPM	(\$51.30)	

- * Fund balance accounts for encumbered dollars for all expenses related to the final accounting for the 2020 and projections for 2021 contract year and other expenses.
- ** Estimated Claims Liabilities for HMO include medical and pharmacy incurred but not reported (IBNR) liability.
- *** Surplus/(Deficit) equals fund balance, less encumbered dollars and Estimated Claims Liabilities.

Health Care Fund Status As of June 30, 2022 Flex-Funded HMO Health Plans: UnitedHealthcare Alliance

In the graph below, total revenues and total expenses are provided for the full calendar years for 2020 and 2021 while 2022 only includes cash flows for January through June 2022.



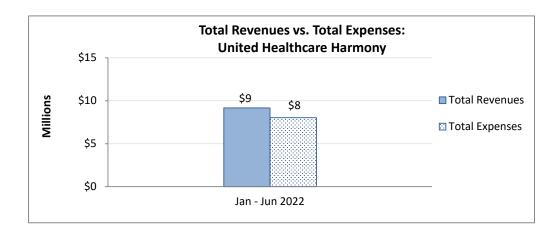


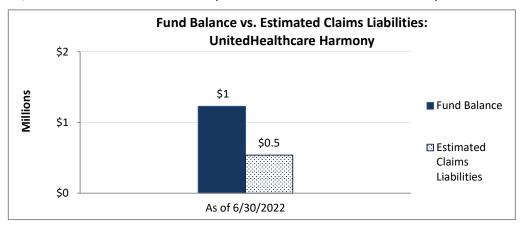
Fund Balance vs Actuarial Reserves, as of 6/30/2022: UnitedHealthcare Alliance		
Enrollment	75,197	
Fund Balance *	\$29,126,273	
Estimated Claims Liabilities **	\$34,137,484	
Surplus/(Deficit) ***	(\$5,011,211)	
Surplus/(Deficit) PMPM	(\$5.55)	

- * Fund balance accounts for encumbered dollars for all expenses related to the final accounting for the 2020 and projections for 2021 contract year, other expenses, and the Health Care Fund adjustment to reduce 2022 premium.
- ** Estimated Claims Liabilities for HMO include medical and pharmacy incurred but not reported (IBNR) liability.
- *** Surplus/(Deficit) equals fund balance, less encumbered dollars and Estimated Claims Liabilities.

Health Care Fund Status As of June 30, 2022 Flex-Funded HMO Health Plans: UnitedHealthcare Harmony

In the graph below, total revenues and total expenses are provided for cash flows for January through June 2022.



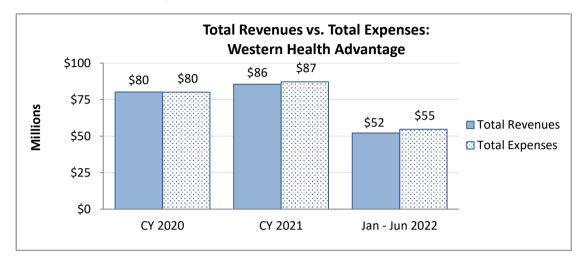


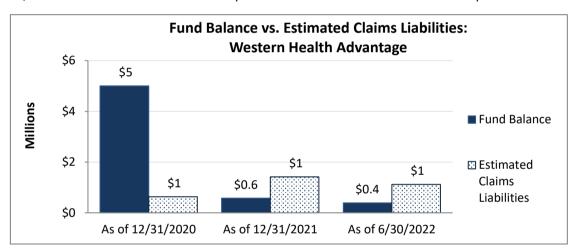
Fund Balance vs Actuarial Reserves, as of 6/30/2022: UnitedHealthcare Harmony		
Enrollment	2,813	
Fund Balance	\$1,229,512	
Estimated Claims Liabilities *	\$538,228	
Surplus/(Deficit) **	\$691,284	
Surplus/(Deficit) PMPM	\$20.48	

- * Estimated Claims Liabilities for HMO include medical and pharmacy incurred but not reported (IBNR) liability.
- ** Surplus/(Deficit) equals fund balance, less encumbered dollars and Estimated Claims Liabilities.

Health Care Fund Status As of June 30, 2022 Flex-Funded HMO Health Plans: Western Health Advantage

In the graph below, total revenues and total expenses are provided for the full calendar years for 2020 and 2021 while 2022 only includes cash flows for January through June 2022.

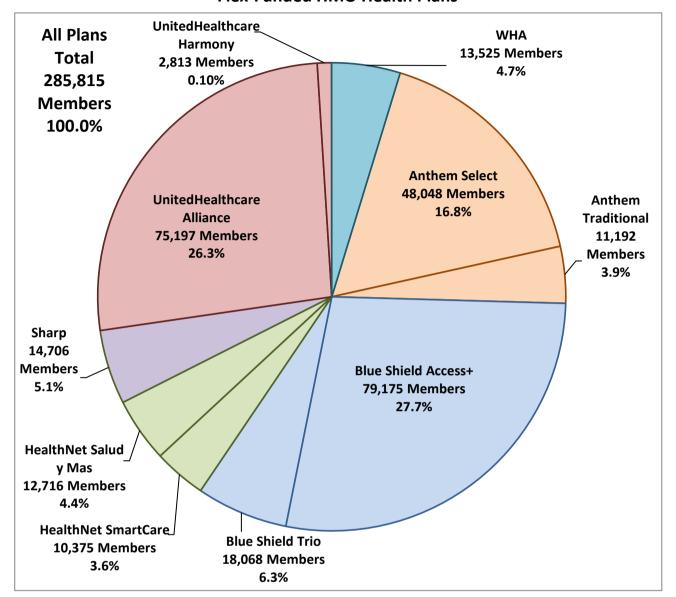




Fund Balance vs Actuarial Reserves, as of 6/30/2022: Western Health Advantage		
Enrollment	13,525	
Fund Balance *	\$389,228	
Estimated Claims Liabilities **	\$1,121,896	
Surplus/(Deficit) ***	(\$732,668)	
Surplus/(Deficit) PMPM	(\$4.51)	

- * Fund balance accounts for encumbered dollars for all expenses related to the final accounting for the 2020 and projections for 2021 contract year, other expenses, and the Health Care Fund adjustment to reduce 2022 premium.
- ** Estimated Claims Liabilities for HMO include medical and pharmacy incurred but not reported (IBNR) liability.
- *** Surplus/(Deficit) equals fund balance, less encumbered dollars and Estimated Claims Liabilities.

Enrollment As of June 30, 2022 Flex-Funded HMO Health Plans



Enrollment			
Plan Name	2020	2021	2022
Anthem Select	44,590	49,701	48,048
Anthem Traditional	14,275	12,571	11,192
Blue Shield Access+	88,854	77,383	79,175
Blue Shield Trio	9,071	13,334	18,068
Health Net Salud y Mas	11,150	11,919	12,716
Health Net SmartCare	16,954	13,858	10,375
Sharp	14,259	14,728	14,706
UnitedHealthcare Alliance	86,572	81,707	75,197
UnitedHealthcare Harmony	-	-	2,813
Western Health Advantage	11,132	11,422	13,525
Total Flex-Funded HMO	296,857	286,623	285,815